## V-CG-SLR 28

# **LED Supply- and Monitoring module**





- Low operating costs due to decreased standby losses < 0.5 W.
- Minimized height of the luminaire due to flush-mounted installation of the module.
- Avoidance of installation failures due to a mains connection being protected against polarity reversal.
- Shortened inspection effort due to the <u>CEWA GUARD</u> Technology.
   Automatic function monitoring of up to 20 luminaires per circuit.
- Reduced installation costs due to <u>S</u>TAR-Technology.
   Freely programmable mixed operation of the switching modes per luminaire in one circuit.
- Reduced installation expenditures as no additional data line to the luminaires is needed.

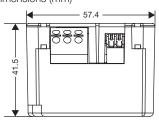


## Primary side

Voltage	220 - 240 V, 50/60 Hz / 176 - 275 V DC
Standby power losses	< 0.5 W (230 V / 50 Hz)
Current input	35 mA (230 V AC) / 20 mA (220 V DC)
Power input	8.1 VA (230 V AC)
Power factor λ	0.450.60
Inrush current	≤ 1.5 A
Operating frequency	132 kHz
EEI	A2
Connecting terminals	Plug-in terminals 2.5 mm <sup>2</sup> / reverse-polarity protected

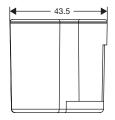


## Dimensions (mm)



## Secondary side

-	
Output current	110 mA (Maximum current)
Output voltage	28 V DC (Constant voltage)
Lamp load	LED strip with own current control for 28 V DC and max. 110 mA
Output power (max.)	3.1 W
Connecting terminals	Plug-in terminals 1.5 mm² / not reverse-polarity protected
Maximum line length	1 m (Module – LED)
Type of mounting	For installation in a flush-mounted switch box. According



Maximum inc iongti	Till (Woddie LLD)
Type of mounting	For installation in a flush-mounted switch box. According German standard DIN 49073 (Ø 60 mm, height min. 61 mm!)
Degree of protection	IP 20
Ambient temperature range	ta = -20 °C up to +50 °C
Maximal permissible test point temperature	tc = 70 °C
Dimensions in mm (H x L x W)	41.5 x 57.4 x 43.5
Enclosure material / colour	Flame retardant polycarbonate / grey



### **Ordering details**

Rated luminous flux  $\Phi_{\text{E}}$ 

Scope of supply	Order-No.
V-CG-SLR 28	400 71 352 451

100 % (at LED rated current)



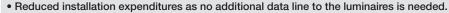
## **V-CG-SLS 28**

# LED Supply- and Monitoring module



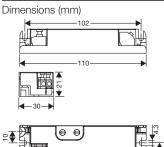


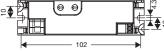
- Low operating costs due to decreased standby losses < 0.5 W.
- Minimized dimensions on the basis of conventional T5 LCG cross section (H x W: 21 x 30 mm) for an eased mounting in narrow luminaires.
- · Without protective conductor connection. For the use in luminaires with insulation class I or II.
- · Variable mounting possibilities for different mounting positions (horizontal or sidewise upright).
- Avoidance of installation failures due to a mains connection being protected against polarity reversal.
- Shortened inspection effort due to the <u>CEWA GUARD</u> Technology. Automatic function monitoring of up to 20 luminaires per circuit.
- Reduced installation costs due to STAR-Technology. Freely programmable mixed operation of the switching modes per luminaire in one circuit.











## Primary side

Voltage	220 - 240 V, 50/60 Hz / 176 - 275 V DC
Standby power losses	< 0.5 W (230 V / 50 Hz)
Current input	35 mA (230 V AC) / 20 mA (220 V DC)
Power input	8.1 VA (230 V AC)
Power factor λ	0.450.60
Inrush current	≤ 1.5 A
Operating frequency	132 kHz
EEI	A2
Connecting terminals	Plug-in terminals 2.5 mm <sup>2</sup> / reverse-polarity protected

Secondary side	
Output current	110 mA (Maximum current)
Output voltage	28 V DC (Constant voltage)
Lamp load	LED strip with own current control for 28 V DC and max. 110 mA
Output power (max.)	3.1 W
Connecting terminals	Plug-in terminals 1.5 $\text{mm}^2/\underline{\text{not}}$ reverse-polarity protected
Maximum line length	1 m (Module – LED)
Type of mounting	to be mounted in luminaires with protection category I or II
Degree of protection	IP 20
Ambient temperature range	$ta = -20 ^{\circ}\text{C}$ up to +50 $^{\circ}\text{C}$
Maximal permissible test point temperature	tc = 70 °C
Dimensions in mm (H x L x W)	21 x 110 x 30
Enclosure material / colour	Flame retardant polycarbonate / grey
Weight	0.042 kg
Rated luminous flux Φ <sub>E</sub>	100 % (at LED rated current)

## **Ordering details**

Scope of supply	Order-No.
V-CG-SLS 28	400 71 352 449



# V-CG-SLR 350 LED Supply- and Monitoring module





- Low operating costs due to decreased standby losses < 0.5 W.
- Minimized height of the luminaire due to flush-mounted installation of the module.
- · Avoidance of installation failures due to a mains connection being protected against polarity reversal.
- Shortened inspection effort due to the <u>CEWA GUARD</u> Technology.
   Automatic function monitoring of up to 20 luminaires per circuit.
- Reduced installation costs due to <u>S</u>TAR-Technology.
   Freely programmable mixed operation of the switching modes per luminaire in one circuit.
- Reduced installation expenditures as no additional data line to the luminaires is needed.

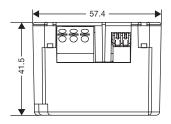


## Primary side

Voltage	220 - 240 V, 50/60 Hz / 176 - 275 V DC
Standby power losses	< 0.5 W (230 V / 50 Hz)
Current input	36 mA (230 V AC) / 22 mA (220 V DC)
Power input	8.2 VA (230 V AC)
Power factor λ	0.600.70
Inrush current	≤ 1.5 A
Operating frequency	132 kHz
EEI	A2
Connecting terminals	Plug-in terminals 2.5 mm <sup>2</sup> / reverse-polarity protected

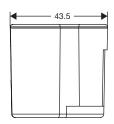


## Dimensions (mm)



## Secondary side

Output current	350 mA (constant current)
Output voltage	13 V DC (open-circuit operation)
Lamp load	1-3 LED (rated current 350 mA), series connection
Output power (max.)	4.2 W
Connecting terminals	Plug-in terminals 1.5 mm <sup>2</sup> / not reverse-polarity protected
Maximum line length	1 m (Module – LED)
Type of mounting	For installation in a flush-mounted switch box. According German standard DIN 49073 (Ø 60 mm, height min. 61 mm!)
Degree of protection	IP 20
Ambient temperature range	ta = -20 °C up to +40 °C
Maximal permissible test point temperature	tc = 70 °C
Dimensions in mm (H x L x W)	41.5 x 57.4 x 43.5
Enclosure material / colour	Flame retardant polycarbonate / grey
Weight	0.05 kg
Rated luminous flux Φ <sub>E</sub>	100 % (at LED rated current)



## **Ordering details**







# **V-CG-SLS 500** LED Supply- and Monitoring module



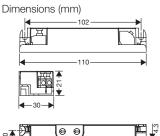




- Minimized dimensions on the basis of conventional T5 LCG cross section (H x W: 21 x 30 mm) for an eased mounting in narrow luminaires.
- Without protective conductor connection. For the use in luminaires with insulation class I or II.
- · Variable mounting possibilities for different mounting positions (horizontal or sidewise upright).
- Avoidance of installation failures due to a mains connection being protected against polarity reversal.
- Shortened inspection effort due to the CEWA GUARD Technology. Automatic function monitoring of up to 20 luminaires per circuit.
- Reduced installation costs due to <u>S</u>TAR-Technology.
- Freely programmable mixed operation of the switching modes per luminaire in one circuit.
- Reduced installation expenditures as no additional data line to the luminaires is needed.









### Primary side

Voltage	220 - 240 V, 50/60 Hz / 176 - 275 V DC
Standby power losses	< 0.5 W (230 V / 50 Hz)
Current input	36 mA (230 V AC) / 21 mA (220 V DC)
Power input	8.2 VA (230 V AC)
Power factor λ	0.55
Inrush current	≤ 1.5 A
Operating frequency	132 kHz
EEI	A2
Connecting terminals	Plug-in terminals 2.5 mm² / reverse-polarity protected

Secondary side	
Output current	500 mA (constant current)
Output voltage	8.3 V DC (open-circuit operation)
Lamp load	2 x LED (rated current 500 mA), series connection
Output power (max.)	3.2 W
Connecting terminals	Plug-in terminals 1.5 mm $^2$ / $\underline{\text{not}}$ reverse-polarity protected
Maximum line length	1 m (Module – LED)
Type of mounting	to be mounted in luminaires with protection category I or II
Degree of protection	IP 20
Ambient temperature range	$ta = -20 ^{\circ}\text{C}$ up to +50 $^{\circ}\text{C}$
Maximal permissible test point temperature	tc = 70 °C
Dimensions in mm (H x L x W)	21 x 110 x 30
Enclosure material / colour	Flame retardant polycarbonate / grey
Weight	0.042 kg
Rated luminous flux Φε	100 % (at LED rated current)

## **Ordering details**

Scope of supply	Order-No.
V-CG-SLS 500	400 71 352 448